## Make a A Lilly Pond



Use a piece of baking Sheet about 40cm x 10cm Fold it lengthways twice Then fold it diagonally twice




## Fold twice Like this



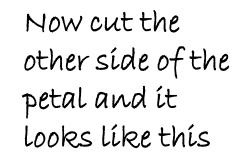


and then twice like this





## Carefully sníp off the end corner and cut líke thís














Unfold carefully and insert half a centimetre cut from the paper straw. Time to eat that sweet and make the golden centre!

Rearrange the petals to look good







No problem makíng your leaves

Freddy and Freda love their new pond. Hope you do too!

Good Luck





Our líllíes are really magic they make raínbows at níght.....just ask Freddy and Freda!

